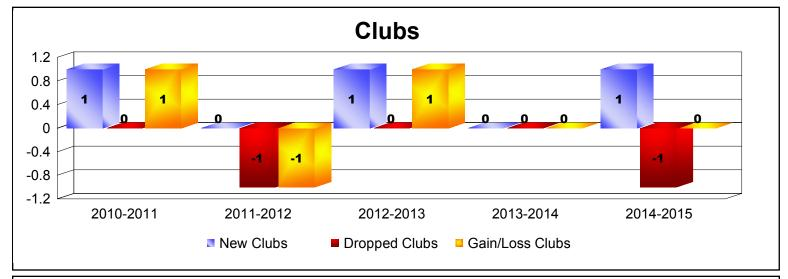
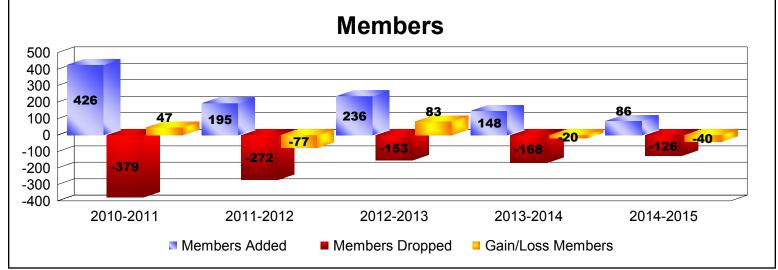
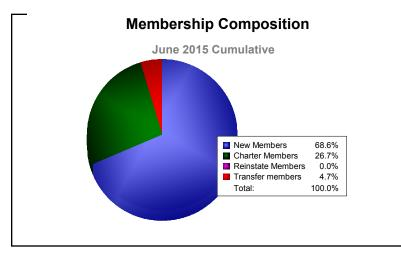
District 114 O

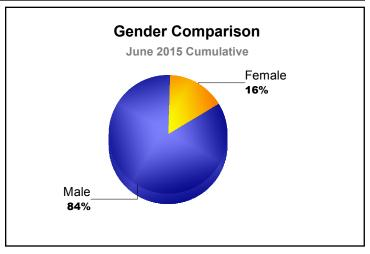
As of June 2015 Cumulative

Year	New Clubs	Dropped Clubs	Gain/ Loss Clubs	New Members	Charter Members	Reinstate Members	Transfer Members	Total Member Added	Total Members Dropped	Gain/ Loss Members
2010-2011	1	0	1	395	23	0	8	426	-379	47
2011-2012	0	-1	-1	167	11	5	12	195	-272	-77
2012-2013	1	0	1	182	27	3	24	236	-153	83
2013-2014	0	0	0	134	1	1	12	148	-168	-20
2014-2015	1	-1	0	59	23	0	4	86	-126	-40
Average	1	0	0	187	17	2	12	218	-220	-1









MBR0065 Page 1 of 1 7/23/2015 9:09:07AM